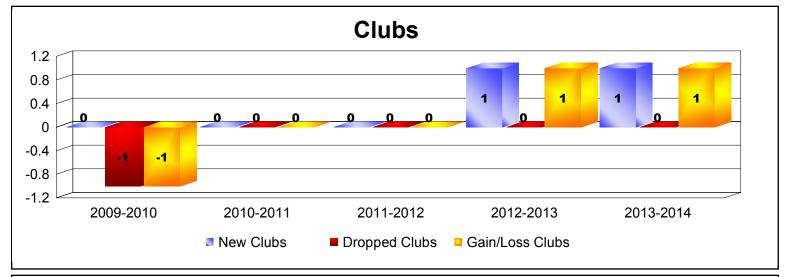
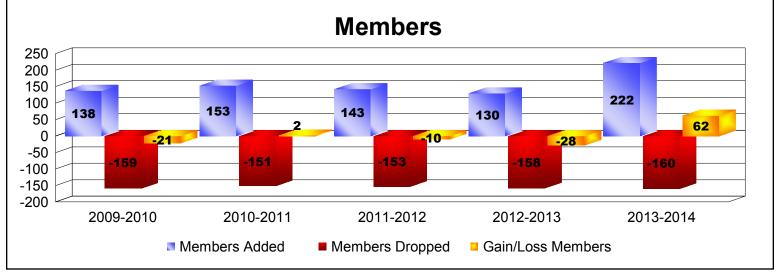
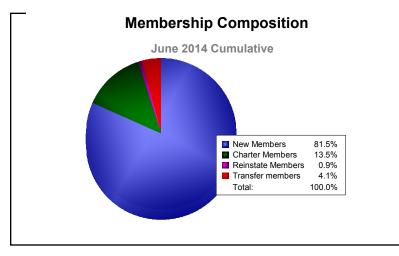
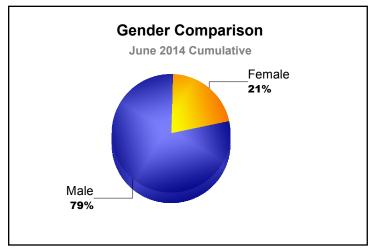
District 5M 1 As of June 2014 Cumulative

Year	New Clubs	Dropped Clubs	Gain/ Loss Clubs	New Members	Charter Members	Reinstate Members	Transfer Members	Total Member Added	Total Members Dropped	Gain/ Loss Members
2009-2010	0	-1	-1	119	0	6	13	138	-159	-21
2010-2011	0	0	0	136	0	10	7	153	-151	2
2011-2012	0	0	0	130	0	8	5	143	-153	-10
2012-2013	1	0	1	89	29	5	7	130	-158	-28
2013-2014	1	0	1	181	30	2	9	222	-160	62
Average	0	0	0	131	12	6	8	157	-156	1









MBR0065 Page 1 of 1 9/2/2014 12:28:21PM